### KHSAA Basketball - Game Box Score

# Christian Academy-Louisville Lady Centurions vs. Montgomery County Lady Indians Date: 03/11/09 Time: 1:30 pm EST Site: Diddle Arena-Bowling Green, KY Attendance: 4667

**Visitors: Montgomery County Lady Indians** 

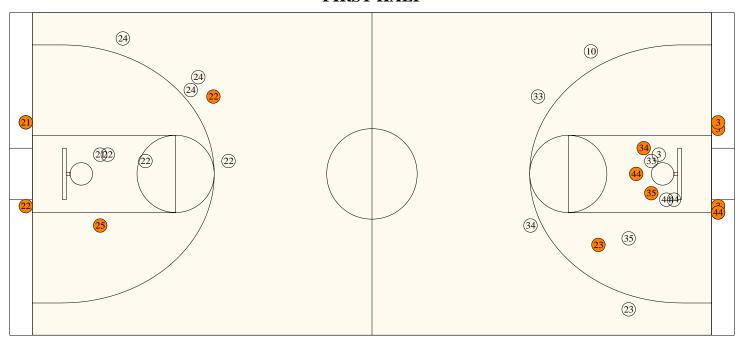
##

				VISITOI	s. Monig	omery Co	unity Lac	iy inui	ans					
Name	P	FG	3 Pt			ORB	DRB	TR	PF	AST	TO TO		$\mathbf{ST}$	MIN
* Mackenzie I	Lee	4/8	0/1	0/0	8	2	3	5	3	3	4	0	3	32:00
Katie Thomps	on	0/0	0/3	0/0	0	0	0	O	1	0	1	0	1	14:50
Tori Cincotta		0/0	0/0	0/0	0	0	0	0	0	0	0	0	0	DNP
* Elizabeth Pr	ewitt	3/4	0/2	2/2	8	0	0	0	2	1	4	0	0	26:51
Casey Newson	me	0/0	0/0	0/0	0	0	0	0	0	0	0	0	0	DNP
Susan Hodgso	on	0/0	0/0	0/0	0	0	0	0	0	0	0	0	0	DNP
* Kayla Webb		1/3	0/1	2/3	4	0	3	3	3	1	2	0	1	22:06
* Annie Garla	nd	1/3	1/3	0/0	5	0	2	2	1	4	1	0	0	26:38
* Mary Jehlik		2/3	0/0	2/2	6	0	1	1	3	0	1	1	0	22:39
Brooke Colliv	er	2/5	0/0	0/0	4	2	4	6	1	0	0	0	0	14:56
Team						2	1	3						
Totals		13/26	1/10	6/7	35	6	14	20	14	9	13	1	5	160
	2 PT FG	1st Ha			57.1%	2nd Half				ame	13/26	50.0%	_	
	3 PT FG	1st Ha			0.00%	2nd Half				ame	1/10	10.0%		
	Free Throws	1st Ha			100%	2nd Half				ame	6/7	85.7%		
	rice imows	150 110								unic	0/ /	05.770		
						idemy-Lou		-						
Name	P	FG	3 Pt				DRB	TR	PF	AST			ST	MIN
Emily Walden		0/0	0/0	0/0		0	0	O	0	O	1	0	1	4:15
Paige Gardner	•	0/0	0/0	0/0	0	0	0	O	0	0	0	0	0	DNP
Makenkzie Da	ale	0/0	0/0	0/0		0	0	O	0	O	0	0	0	DNP
Jenn Woods		0/0	0/0	0/0	0	O	0	0	0	0	0	0	0	DNP
Madison Duff	•	0/0	0/0	0/0	0	O	0	0	0	0	0	0	0	DNP
* Anna Hart		1/2	0/1	1/2	3	1	2	3	2	0	1	0	0	30:47
* Antonita Sla	ughter	4/7	1/3	3/4	14	2	3	5	4	3	4	0	2	32:00
* Clair Buchar	nan	1/2	1/9	1/2	6	1	5	6	0	1	2	3	0	32:00
Sarah Reese		1/1	0/1	0/0	2	0	0	0	1	0	0	1	0	15:55
* Allison Kars	st	2/2	0/1	2/2	6	1	3	4	1	1	3	1	2	32:00
Brooke Glidev	well	0/0	0/0	0/0	0	0	0	0	0	0	0	0	0	DNP
Meghan Brow	'n	0/0	0/0	0/0	0	0	0	0	0	0	0	0	0	DNP
* Hannah Boy	vman	1/1	0/0	0/0	2	0	0	0	4	0	4	0	0	13:03
Alyx White		0/0	0/0	0/0	0	0	0	0	0	0	0	0	0	DNP
Casey Marsha	11	0/0	0/0	0/0	0	0	0	0	0	0	0	0	0	DNP
Team						1	2	3			2			
Totals		10/15	2/15	7/10	33	6	15	21	12	5	17	5	5	160
	2 PT FG	1st Ha	1f	4/7 5	7 1%	2nd Half	6/8	75.0	)% G:	ame	10/15	66.7%		
	3 PT FG	1st Ha				2nd Half	1/10			ame	2/15	13.3%		
	Free Throws	1st Ha		2/2 1		2nd Half	5/8	62.:		ame	7/10	70.0%		
						_		~					_	
	F 61 D	MONT		AL	ъ .	1	MONT	CAL	D. /D.			ONT CA		
	Free Throw Pts	6 14			Points	D=:4-	3 0	6 8	Pts/Poss		U	0.76 0.7		
	Pts off Turnovers Total Rebounds	20			l Chance am Rebou		3	8	Pts off E Dead Ba			4 2 2 3		
	Off Rebound %	28.6			ım Kebot f Reboun		70.0	3 71.4	Total Re		% 1	2 3 8.8 51.		
	3Pt Efficiency	-23.3		1.1 De		u 70	31	28	Pts/Shot			0.90 0.9		
	Technical Fouls	MONT	5	No:			<i>J</i> 1	20	1 (3/5)110(		O		•	
	recinical Fours	CAL		No										
	Officials		<b>l</b> elton			Kevin Hem	bree							
	311101015	1,1110 14		., ,,,,,,,,,,,,,,,,,,,,,,,,,,,,,,,,,,,,										
						1					1	1 1		

	Qtr 1	Qtr 2	Qtr 3	Qtr 4	OT 1	OT 2	OT 3	OT 4	Total	
Montgomery County Lady Indians	6	12	8	9	0	0	0	0	35	
Christian Academy-Louisville Lady Centurions	4	9	7	13	0	0	0	0	33	

**Largest Lead** CAL 10 MONT 18 (8 pts) **Lead Changes** 4 **Number of Ties** 4 **Comments:** None

#### **FIRST HALF**



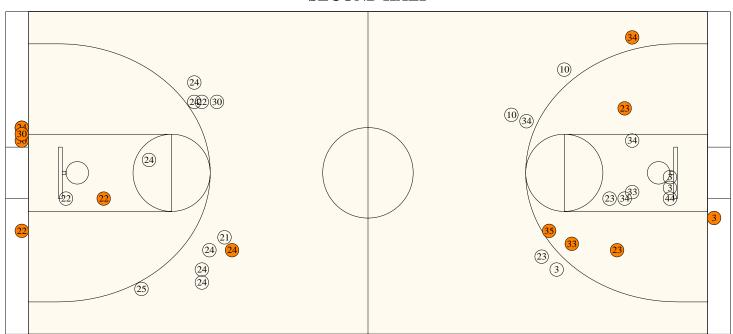
#### **Christian Academy-Louisville**

Pts Shooting Pts 2FG 4/7 (57.1%) Pts/Shot 1.00 3FG 1/5 (20.0%) 3 2nd Eff Pts 0 TFG 5/12 (41.7%) Pts off TO's 5 FT 2/2 (100%) 3Pt Eff -18.1 Scoring Distribution: 2FG 61.5% 3FG 23.1% FT 15.4%

#### **Montgomery County**

Shooting Pts Pts 2FG 8/14 (57.1%) 16 Pts/Shot 0.95 3FG 0/4 (0.00%) 0 2nd Eff Pts 0 TFG 8/18 (44.4%) Pts off TO's 10 FT 2/2 (100%) 3Pt Eff -38.1 Scoring Distribution: 2FG 88.9% 3FG 0.0% FT 11.1%

#### **SECOND HALF**



#### **Christian Academy-Louisville**

2FG 6/8 (75.0%) 12s Pts/Shot 0.91 3FG 1/10 (10.0%) 3 2nd Eff Pts 8 TFG 7/18 (38.9%) Pts off TO's 4 FT 5/8 (62.5%) 5 3Pt Eff -40.0 Scoring Distribution: 2FG 60.0% 3FG 15.0% FT 25.0%

### **Montgomery County**

 2FG 5/12 (41.7%)
 10s Pts/Shot
 0.85

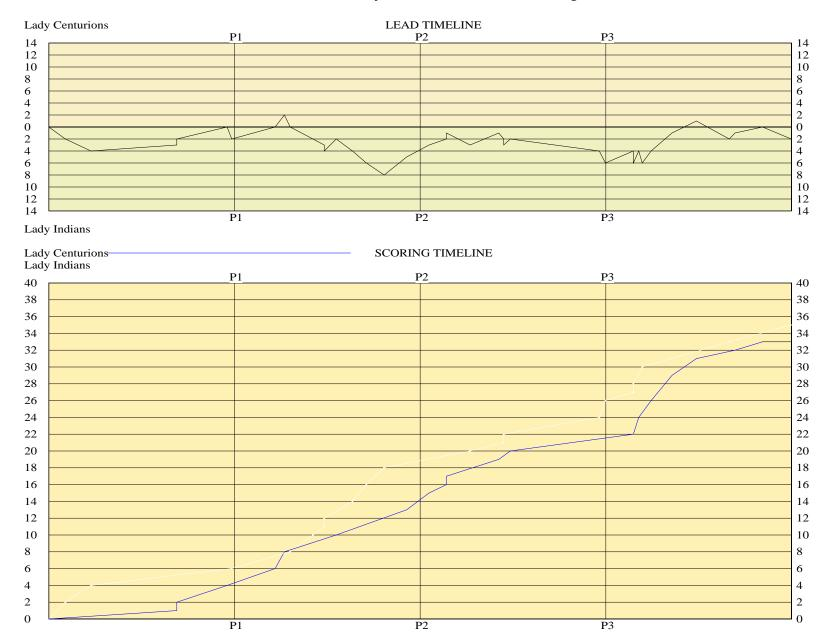
 3FG 1/6 (16.7%)
 3 2nd Eff Pts
 0

 TFG 6/18 (33.3%)
 Pts off TO's
 4

 FT 4/5 (80.0%)
 4 3Pt Eff
 -11.1

 Scoring Distribution: 2FG 58.8%
 3FG 17.6%
 FT 23.5%

# KHSAA Basketball - Scoring Timeline Report Christian Academy-Louisville Lady Centurions vs. Montgomery County Lady Indians DATE: 03/11/09 TIME: 1:30 pm EST SITE: Diddle Arena-Bowling Green, KY



Largest Lead CAL 10 MONT 18 (8 pts) Lead Changes 4 Number of Ties 4

KHSAA Basketball - Play by Play Report - Scoring Only (pg 1)
Christian Academy-Louisville Lady Centurions vs. Montgomery County Lady Indians
Date: 03/11/09 Time: 1:30 pm EST Site: Diddle Arena-Bowling Green, KY Attendance: 4667

Name	Action	Action	Score		lock	Diff	Name	Action	Action
			0-2	1	7:17	-2 (L1)		FG Made	
			0-4	1	6:11	-4	M Jehlik	FG Made	A Garland Assist
A Karst	FT Made		1-4	1	2:29	-3	K Webb	Personal Foul	
A Karst	FT Made		2-4	1	2:29	-2			
S Reese	FG Made	A Karst Assist	4-4	1	0:19				
			4-6	1	0:07	-2	M Lee	Layup Made	
		End of Period Summary	y Lady	Cent	urions 4	Lady I	ndians 6		
	ad: Lady Centurions 0 La							Lead Changes: 1	Ties: 1
Lead in Per	iod: Lady Centurions 0 L	ady Indians 4 (4 pts)					Lead	Changes: 0 Ties	: 1 (this period)
	3 for 2 oppo pts				rnovers			3 for 2 oppo	
	1 for 0 pts				Chance			2 for 0 pt	
	1/6 for 16.7 %				ld Goals			3/9 for 33.3	
	2/2 for 100 %			Fre	e Throws	S		0/0 for 0.00	) %
A Slaughter	Layup Made		6-6	2	6:15	(T2)			
A Slaughter	Layup Made		8-6	2	5:51	+2 (L2)			
			8-8	2	5:36		A Garland	FG Made	M Lee Assist
			8-10	2	4:37	-2 (L3)	M Lee	Layup Made	
A Slaughter	Personal Foul		8-11	2		-3	M Jehlik	FT Made	
			8-12	2	4:08	-4	M Jehlik	FT Made	
A Hart	Layup Made	A Slaughter Assist	10-12	2	3:37	-2			
			10-14	2	2:55	-4	M Lee	Layup Made	A Garland Assist
			10-16	2	2:19		B Colliver	Layup Made	A Garland Assist
			10-18	2	1:33		B Colliver	FG Made	K Webb Assist
A Slaughter	3Pt Made	C Buchanan Assist	13-18	2	0:35	-5			
	I	End of Period Summary	Lady (	Centu	rions 13	Lady I	ndians 18		
Largest Lea	d: Lady Centurions 10 La	ady Indians 18 (8 pts)						Lead Changes: 3	3 Ties: 3
Lead in Perio	od: Lady Centurions 10 L	ady Indians 18 (8 pts)					Lead	Changes: 1 Ties	: 2 (this period)
	8 for 8 oppo pts				rnovers			4 for 3 oppo	pts
	0 for 0 pts				Chance			0 for 0 pt	
	4/6 for 66.7 %				ld Goals			5/9 for 55.6	
	0/0 for 0.00 %			Free	e Throws	S		2/2 for 100	%
H Bowman	Layup Made	A Slaughter Assist	15-18	3	7:37	-3			
A Slaughter	FT Made	_	16-18	3	6:52	-2	M Jehlik	Personal Foul	
A Slaughter	FT Made		17-18	3	6:52	-1			
<u> </u>			17-20	3	5:51	-3	M Jehlik	FG Made	A Garland Assist
A Slaughter	Layup Made		19-20	3	4:37	-1			
H Bowman	Personal Foul		19-21	3	4:24	-2	K Webb	FT Made	
			19-22	3	4:24	-3	K Webb	FT Made	
A Slaughter	FT Made		20-22	3	4:07	-2			
			20-24	3	0:17	-4	K Webb	FG Made	E Prewitt Assist
			20-26	3	0:01	-6	E Prewitt	FG Made	M Lee Assist
	I	End of Period Summary	Lady (	Centu	rions 20	Lady I	ndians 26		
Largest Lea	d: Lady Centurions 10 La		•			•		Lead Changes: 3	3 Ties: 3
	od: Lady Centurions 20 L						Lead	Changes: 0 Ties	: 0 (this period)
	5 for 4 oppo pts	• •		Tu	rnovers			5 for 2 oppo	
	1 for 2 pts			2nd	Chance	s		2 for $\overrightarrow{0}$ pt	

## KHSAA Basketball - Play by Play Report - Scoring Only (pg 2)

Christian Academy-Louisville Lady Centurions vs. Montgomery County Lady Indians
Date: 03/11/09 Time: 1:30 pm EST Site: Diddle Arena-Bowling Green, KY Attendance: 4667

Name	Action 2/8 for 25.0 % 3/4 for 75.0 %	Action	Score	Fiel	ock d Goals Throws		Name	Action 3/9 for 33.3 % 2/3 for 66.7 %	
A Karst	Layup Made		22-26	4	6:49	-4			
A Slaughter	Personal Foul		22-27	4	6:49	-5	E Prewitt	FT Made	
			22-28	4	6:49	-6	E Prewitt	FT Made	
A Slaughter	FG Made		24-28	4	6:35	-4			
<u> </u>			24-30	4	6:26	-6	E Prewitt	FG Made	
C Buchanan	Layup Made	A Slaughter Assist	26-30	4	6:03	-4			
C Buchanan	3Pt Made		29-30	4	5:09	-1			
A Karst	Layup Made		31-30	4	4:06	+1 (L4)			
	• 1		31-33	4	2:41	-2 (L5)	A Garland	3Pt Made	M Lee Assist
A Hart	FT Made		32-33	4	2:26	-1			
C Buchanan	FT Made		33-33	4	1:15	(T4)	K Webb	Personal Foul	
			33-35	4	0:01	-2	M Lee	Layup Made	

End of Period Summary Lady Centurions 33 Lady Indians 35

Largest Lead: Lady Centurions 10 Lady Indians 18 (8 pts)
Lead in Period: Lady Centurions 20 Lady Indians 26 (6 pts)
1 for 0 oppo pts

4 for 6 pts 5/10 for 50.0 % 2/4 for 50.0 % Turnovers
2nd Chances
Field Goals
Free Throws

Lead Changes: 5 Ties: 4
Lead Changes: 2 Ties: 1 (this period)
1 for 2 oppo pts
2 for 0 pts
3/9 for 33.3 %
2/2 for 100 %

03/11/09 1:30 pm EST

Final Box Score

Diddle Arena Bowling Green, KY

	omery County Lady Indians vs Chris	stian A	Academ	ıy-Lou	isville		Fin	al Box							owling		, KY
No.	Montgomery County Lady Indians	Total FG		3-р	3-point		Free throw		Rebounds		F	TP	A	то	BLK	STL	MIN
INO.	Montgomery County Lady Indians	FG	FGA	FG	FGA	FT	FTA	Off	Def	Tot	r	11	A	10	DLK	SIL	IVIIIN
3	Mackenzie Lee	4	9	0	1	0	0	2	3	5	3	8	3	4	0	3	32:00
10	Katie Thompson	0	3	0	3	0	0	0	0	0	1	0	0	1	0	1	14:50
22	Tori Cincotta	0	0	0	0	0	0	0	0	0	0	0	0	0	0	0	DNP
23	Elizabeth Prewitt	3	6	0	2	2	2	0	0	0	2	8	1	4	0	0	26:51
24	Casey Newsome	0	0	0	0	0	0	0	0	0	0	0	0	0	0	0	DNP
34	Annie Garland	2	6	1	3	0	0	0	2	2	1	5	4	1	0	0	26:38
35	Mary Jehlik	2	3	0	0	2	2	0	1	1	3	6	0	1	1	0	22:39
33	Kayla Webb	1	4	0	1	2	3	0	3	3	3	4	1	2	0	1	22:06
44	Brooke Colliver	2	5	0	0	0	0	2	4	6	1	4	0	0	0	0	14:56
30	Susan Hodgson	0	0	0	0	0	0	0	0	0	0	0	0	0	0	0	DNP
	Team (Included in Totals)							2	1	3		•		0			
	Totals	14	36	1	10	6	7	6	14	20	14	35	9	13	1	5	160

3Pt FG%: 1st half 0 - 4 (0.00%) FT%: 1st half 2 - 2 (100%) 2nd half 1 - 6 (16.7%) 2nd half 4 - 5 (80.0%) Game 1 - 10 (10.0%) rebounds Game 6 - 7 (85.7%)

No. Christian Academy-Louisville		Tota	al FG	3-р	3-point Free th		throw Rebounds		F	TP		A	то	BLK	STL	MIN		
NO.	Christian Academy-Louisville	FG	FGA	FG	FGA	FT	FTA	Off	Def	Tot	r	IP		A	10	BLK	SIL	IVIIN
00	Emily Walden	0	0	0	0	0	0	0	0	0	0	0		0	1	0	1	4:15
10	Paige Gardner	0	0	0	0	0	0	0	0	0	0	0		0	0	0	0	DNP
12	Makenkzie Dale	0	0	0	0	0	0	0	0	0	0	0		0	0	0	0	DNP
14	Jenn Woods	0	0	0	0	0	0	0	0	0	0	0		0	0	0	0	DNP
20	Madison Duff	0	0	0	0	0	0	0	0	0	0	0		0	0	0	0	DNP
22	Antonita Slaughter	5	10	1	3	3	4	2	3	5	4	14		3	4	0	2	32:00
24	Clair Buchanan	2	11	1	9	1	2	1	5	6	0	6		1	2	3	0	32:00
30	Allison Karst	2	3	0	1	2	2	1	3	4	1	6		1	3	1	2	32:00
21	Anna Hart	1	3	0	1	1	2	1	2	3	2	3		0	1	0	0	30:47
25	Sarah Reese	1	2	0	1	0	0	0	0	0	1	2		0	0	1	0	15:55
42	Hannah Bowman	1	1	0	0	0	0	0	0	0	4	2		0	4	0	0	13:03
32	Brooke Glidewell	0	0	0	0	0	0	0	0	0	0	0		0	0	0	0	DNP
41	Meghan Brown	0	0	0	0	0	0	0	0	0	0	0		0	0	0	0	DNP
23	Alyx White	0	0	0	0	0	0	0	0	0	0	0		0	0	0	0	DNP
34	Casey Marshall	0	0	0	0	0	0	0	0	0	0	0		0	0	0	0	DNP
	Team (Included in Totals)				•			1	2	3					2		•	
	Totals	12	30	2	15	7	10	6	15	21	12	33	1	5	17	5	5	160

Total FG%:1st half 5 - 12 (41.7%) 2nd half 7 - 18 (38.9%) Game 12 - 30 (40.0%) Deadball 3Pt FG%: 1st half 1 - 5 (20.0%) 2nd half 1 - 10 (10.0%) Game 2 - 15 (13.3%) rebounds 1st half 2 - 2 (100%) 2nd half 5 - 8 (62.5%) Game 7 - 10 (70.0%) 3

Technical Fouls: None Attendance: 4667 Officials: Mike Melton, Will Jones, Kevin Hembree

Score by Period	1st	2nd	3rd	4th	Final	Record	Overall	Conf
Montgomery County Lady Indian	s 6	12	8	9	35	Lady Indians		
Christian Academy-Louisville	4	9	7	13	33	Lady Centurions		

	Lady Centurions	Lady India	ns La	dy Centurio	Lady Centurions Lady India			
Points off Turnovers	s 9	14	Second Effort Points	8	0	Bench Points	2	4
Points in the Paint	18	14	3 Point Points	6	3	Free Throw Points	s 7	6
3pt Efficiency	-31.1	-23.3	Points/Shot	0.94	0.90	Defensive Stops	28	31
Largest Lead	10	18	(8 pts) Lead Changes	4		Number of Ties	4	

Game comments: None